APRICAN ACHIEVENIES LIBERATION & ASPIRATIONS

ANew




endorsed by ... Education Leeds





In August 2008, the Department for Schools and Families Children. (DCSF) made it a requirement for all school children aged 11 - 14 to study the nature and effects of the slave trade, resistance to it and abolition.

African Achievements, **Liberation & Aspirations** is a curriculum teaching pack of 12 lesson plans for children at Key Stages 1&2 and 17 at Key Stages 3&4. Developed in 10 Stephen Lawrence Education Standard schools in Leeds, the 29 lesson plans explore the wonders of early Africa, the tragedy of Trans-Atlantic African Enslavement. the heroes and heroines of abolition and what freedom and human rights mean to us today.

www.leedsbicentenary.co.uk









29 Dynamic Lessons Plans


African Achievements, Liberation & Aspirations includes material that is honest, truthful and relevant, including extracts from poems written by school children. Resource materials have been carefully chosen as a timely reminder that enslaved Africans were the protagonists of their own liberation, achievements and aspirations.

Easy-to-use Themed Lessons Each lesson plan includes:

- ✓ Teacher's structured lesson format
- √ Stand-alone lesson plan
- ✓ Vocabulary cards with space for EAL interpretations
- ✓ CD version for multimedia lessons and print copy runs
- ✓ Maps, pictures and materials to explore themes more deeply
- ✓ Fun and exciting interactive exercises

Materials for school children ...

African Achievements, Liberation & Aspirations can be used on license by mainstream, supplementary and after schools or individuals, in many children's learning situations.









Themes

The main themes covered in African Achievements. **Liberation & Aspirations include:**

- ✓ Before the Trans-Atlantic African Slave Trade
- ✓ Trans-Atlantic & Trans-Saharan Enslavement
- √ Rebellion, Resistance & Abolition
- ✓ Legacies of the Trans-Atlantic Slave Trade
- ✓ Human Rights

African Achievements, Liberation & Aspirations brings together the history of African enslavement and abolition and the hopes and dreams of modern African people in Africa and the diaspora.

Each lesson plan contributes to an exciting body of information and learning for your children.

KS 1&2 Lesson Plans

- Africa's Naturally Rich And Diverse Past
- **Ancient Kingdom Of Ghana (Anansi Stories)**
- 3 When We Ruled
- 4 Art In Africa
- 5 Triangular Trade And The Middle Passage
- 6 Life On A Plantation For An Enslaved African
- 7 Harriet Tubman
- 8 Frederick Douglass
- 9 Nanny of the Maroons
- 10 A Lesson In Legacies
- 11 Individuals Who Have Influenced British Society
- 12 A Lesson In Human Rights

KS 3&4 Lesson Plans


- 13 Celebrating Existing Art In Pre-Colonial Africa
- 14 Africa's Royal Past: 'Mansa Musa'
- 15 What Is Slavery?
- 16 To Explore Britain's Involvement In The 'Triangular Trade'
- 17 Conditions Of The Slave Ships (Unit 1)
- 18 Conditions Of The Slave Ships (Unit 2)
- 19 Life On The Plantation
- 20 Rebellion, Resistance And Abolition -Olaudah Equiano: A Case Study
- 21 Rebellion, Resistance And Abolition Samuel Sharpe: A Case Study
- 22 Human Rights: What Type Of Citizen Am I?
- 23 Human Rights: Individuals Who Have Influenced British Society
- 24 Human Rights: Change Makers
- 25 Human Rights: Dr John Sentamu
- 26 Children's Rights And Responsibilities
- 27 Human Rights And Responsibilities
- 28 UN Declaration Of Human Rights
- 29 Human Rights: Investigating Contemporary Slavery

"The Pack is just what we have been waiting for! It will definitely be used throughout our school to enhance the learning of our children. Thank you!"

MW, Bracken Edge Primary School, Leeds

			LEEDS MC	ENTENARY	TRANSFORMAT	KNIP	STAGE 1	5, 2			
			- CONTRANT			KEI	217100		m A merca NISE		
			CAN ACHIEVE		LIBERATI	ON	AND AS	SPI	RATION		
-	-	FRR	CAN ACHIEVE	MENIS	oodoms	D	ate:				-
-	- Dry	Colons	AN ACHIEVE	Dact	-	-	unnested	Len		:	
	- AJ	rica's Na	Stevery: Africa and sturally Rich & Diverse	0.100	Class:	- 1		_	1 hour		
ac	her:	Staff:		Key Yocab	dary:	1	lesources locabulary	carr	ls.		
			tivesi								
b	egin	to unae	States religions	Ancient king	doms b food		afisca map	and	blank map		
tu	rally	rich and	can civilisation was	Naturally re	Naturally rich land Gold - minerals		Photographs Kingdom cards				
				Kente cloth		- 1					- 1
Children begin to understand the Wood - br Wood - br University and arcient kingdoms that were and arcient kingdoms that were					ronze – brass - iron y - storytelling irums – instruments		Story of Anansi was told in Ancient Ghana) Traditional Stories from West				
											Africa by
										ou think	
all design in such dames, survey. Sec. Questions: The dames are positioned after you think of Africa Con you say proprint about African Instancy before, that things come to your most after proprint and deverse hearing. African Con you believe that african the survey of the survey										e slave	
10	that i	nings C	in you believe that Al	a looked like	Do you think the	ere sva	e arry at the	MITH	tion can you gas	n fron	in the
2	trade? What do these photographs are yellown listening to the Kingdom cards? What have you learned from listening to the kingdom cards? What have you learned from listening to the longer and understanding of Africa's past changed at all during additionally the second of the control of the control of the DUPL ACTI.						n?	=	AL SEN:	G	AT:
edge and understanding of Africa's per-				UPIL ACTIVITIES:					vink oly about		
r	TEME TEACHER ACTIVATES Read objectives & kery			erry					pre-taught the		eir an-
Г	5				ss with		pri	prior to lesson.		swers.	
	T		cards. As a whole on teacher input, f	It in the			a partner. C				
١	A										
١				Wills	Share your respo			an	d encourage	1	- 1
1	R		Africa mind-map w			beaches		co	ntributions.	70-	nk of one
-	T		Africa mind-map w children's response things come to m	ind when	whole class for to to record on cha	beaches art.		00	atributions.	hio	nk of one ther level
-	TER		Africa mind-map w children's response things come to m you think of Africa	ind when	whole class for to to record on cha	beaches art.		A	sult support to	hig	ther level
	TER		Africa mind-map withings come to map of Africa Show map of Africa Ask second key of	ind when a? ca. uestion.	whole class for to record on cha Look at map of Respond to sec	Mrica.		Aug	ntributions. Bult support to aderstand the uestions.	hig qu as	ther level estion to k the
	TERMAI		Africa mind-map withings come to map of Africa Show map of Africa Ask second key of	ind when a? ca. uestion.	whole class for to record on cha Look at map of Respond to sec Respond accord	Africa. ond quidingly.	estion.	Aug	ntributions. Sult support to aderstand the uestions.	hig qu asi tei	ther level estion to k the acher acad on
	TERMA		Africa mind-map with the control of	es to review and when a? ca. westion. th questions.	whole class for to record on chall Look at map of Respond to sec Respond accord Observe image	Africa. ond que dingly.	estion.	Aug	auth support to aderstand the uestions. Wow children to reely observe	hig qu asi tei bi	ther level estion to k the acher used on ther the
	TERMAIN		Africa mind-map withdren's response things come to my you think of Africa. Show map of Africa. Show map of Africa. Ask second key of Ask 3rd, 4th & St. Split the class in	es to print and when a? ca. westion. th questions. half and	to record on cha Look at map of Respond to sec Respond accord	Africa. ond que dingly.	estion.	Aug	dult support to aderstand the uestions. Ulow children to ireely observe mages	hig qu asi tei ba ei in	ther level estion to k the acher used on ther the rages or the Kingdom
	TERMAIN		Africa mind-map w children's response things come to m you think of Africa Show map of Africa Ask second key of Ask 3rd, 4th & St Splist the class in have one group the images and	ca. usestion. th questions. half and analysing one group	whole class for to record on chall Look at map of Respond to sec Respond accord Observe image them for histor about Africa's	Mrica. Mrica. ond quidingly. es and rical in rich pa	analyse formation set.	A S Q	sult support to aderstand the uestions. Ullow children to reely observe mages Adult to read the Viscolom cards to	hig qu asi tes bi ei in	ther level estion to k the acher used on ther the
	TER MAIN ACT		Africa mind-map w children's response things come to m you think of Africa Show map of Africa Ask second key of Ask 3rd, 4th & St Splist the class in have one group the images and	ca. usestion. th questions. half and analysing one group	whole class for to record on chall Look at map of Respond to secon Respond accord Observe image them for histor about Africa's	Mrica. Mrica. ond quidingly. es and rical in rich pa	analyse formation set.	A S Q	ntributions. July support to nderstand the uestions. Jiove children to reely observe mages Adult to read the Kingdom cards to history adapt.	hig qu asi tes bi ei in	ther level estion to k the acher used on ther the rages or the Kingdom
	TER MAIN ACT		Africa mind-map w children's response things come to m you think of Africa Show map of Africa Ask second key of Ask second key of Ask 3rd, 4th 8, 5th Split the class in have one group the images and analysing the Ki then swap after	ind when a? ca. usestion. th questions. half and analysing one group egdom cards 10 minutes.	whole class for to record on chall Look at map of Respond to sec Respond accord Observe image them for histor about Africa's	Mrica. Mrica. ond quidingly. es and rical in rich pa	analyse formation set.	A S Q	Jult support to wderstand the uestions. Allow children to reely observe mages Adult to read the Kingdom cards to children (adapt to loreased	hig qu asi tes bi ei in	ther level estion to k the acher used on ther the rages or the Kingdom
	TER MAIN ACT	1	Africa mind-map w children's response things come to m you think of Africa Show map of Africa Ask second key of Ask second key of Ask 3rd, 4th 8, 5th Split the class in have one group the images and analysing the Ki then swap after	ind when a? ca. usestion. th questions. half and analysing one group egdom cards 10 minutes.	whole class for to record on chi- to record on chi- Respond to sec- Respond accord. Observe image them for histor about Africa's Read the King locate historic.	Mrica. Mrica. ond que dingly. es and rical in rich pa gdom c cal info	analyse formation set. ands to rmation.	Ad ut	dult support to addressand the uestions. Ullow children to reely observe mages Adult to read the Kingdom cards to children (adapt for increased	hig qu asi tei bi er in th	ther level estion to k the acher used on ther the rages or the Kingdom
	TER MAIN ACT	I	Africa mend-map or children's response things come to me you shark of Africa Show map of Africa Ask second her of Ask 3rd, 4th & St. Spikt the class in have one group the images and analysing the Ki then swap after Teacher to ask questions throw	ind when a? ca. uestion. th questions. half and analysing one group ingdom cards. 10 minutes. 6th \$.7th uphout task.	whole class for to record on chall Look at map of Respond to sec Respond accord Observe image them for histor about Africa's	Minical and qualified in rich particular in rich particular in rich particular information in rich particular in r	analyse formation set. ands to rmation.	Ad ut	dult support to aderstand the uestions. Allow children to reely observe mages adult to read the Kingdom cards to children (adapt for increased understanding where possible)	hig qu asi tes ba esi in th	ther level estion to k the acher seed on their the nages or he Kingdom ards.
	TER MAIN ACT	I T I E	Africa mend-map or children's responsi- things come to more things come to more special mends of Africa Shore map of Africa Ada 3rd, 4th 8.5th Aght the class in have one group the images in the map of Teacher to ask questions throw Come together in Case to share fix	ind when are care care care care care care care	whole class for to record on chi Look at map of Respond to sec Respond accord Observe image them for histor about Africa s Read the King locate historic Discuss and whole class.	Africa- ond qualify- es and rical in rich pa gdom c cal info	analyse formation set. ands to relation. indings withings within	A un q	ntributions. Suit support to destand the uestions. Ullow children to reely observe mages Adult to read the Kingdom cards to children (adapt for increased where possible)	hig qu asi tes ba esi in th	ther level estion to k the acher ssed on ther the mages or he Kingdom ards.
	TER MAIN ACT	I I I I I E S	Africa mind-maps or children's response things come to myou thinks of Africa. Show map of Africa Ask second kind, 48th 8.50 Split the class in have one group the minger and analysing the Kind and Africa second analysing the Kind and Africa an	ind when a? Ca. upsation. The questions. The questions while and analysing one group engdon cards: 10 minutes. 6th 8: 7th uphout task. as whole endings. See from G&T.	whole class for to record on challon to record on challon to record on challon to record on the Look at map of Respond to sec Respond to sec Respond to sec Respond to the map locate historical but the first to the locate the second of the s	Mrica. ond que dingly es and rical in rich pl gdom c tal info	analyse formation ist. ands to relation. Indings with six story car, for the	A un q	suit support to determine the support to destand the uestions. Allow children to reely observe mages adult to read the kingdom cards to children (adapt for increased understanding where possible). If possible, this	hig qu asi tei bi ei in th	ther level estion to keep the second to keep the second to the other asset on the other the second to the second t
	TER MAIN ACT	I I I E S	Africa rend-maps or children's responsishings come to myou think of Africa. Show map of Africa Akak second her of Akk and Akak second her of Akk and and her and analysing the So then sweep after Teacher to akk questions through the strength of the Africa analysing the So then sweep after teacher to akk questions through the strength of the Africa South and South a	es at emergency and an armony and an armony and an analysing one group modorn armondom cardon as the armondom cardon and an armondom cardon and an armondom cardon as the armondom armo	whole class for to record on challon to record on challon to record on challon to record on the Look at map of Respond to see Observe image them for historia bout Africa's Read the King locate historic Discuss and whole class. Listen to the fully and list in the Look of the Read the King locate historic Discuss and whole class.	Africa- ond qui dingly- es and rical in rich pi gdom c cal info	analyse formation isst. aards to rmation. Sindings will si story care for the	A un q	suit support to destrain the uestions. Allow children to reely observe mages Adult to read the Kingdom cards to children (adapt for increased understanding where possible) If possible, the provided that the standard of the provided that the standard of	higgurasi tes bir	pher level sestion to k the acher seed on their the ranges or he Kingdom ands. What alternative views do in now have:
	TER MAIN ACT	I I I E S	Africa rend-maps or children's responsibility of a factor of Africa Show map of Africa Sh	es at evidence of the control of the	whole class for to record on challon for record on challon for record on challon for respond to see. Respond accord. Respond accord. Observe image them for historia bout Africa's Read the King locate historic. Discuss and whole class. Listen to the fully and list moral in the Card. Think control to the Card. The class is the Card.	Africa. Africa. Africa. Africa. Africa. Africa. Africa. Africa. Africa. Arica.	analyse formation ist. ands to relation. Endings with sistory care for the out your	A un q	sult support to aderstand the uestions. Ulove children to reedy observe mages Adult to read the Kingdom cards to children (adapt for increased understanding where possible) If possible, this group would have been rea the story once the story once before this lets	higgurasi tes bir	what alternative views do in now have ! Africa, if
	TER MAIN ACT	I I I E S	Africa rend-maps or children's responsishings come to myou think of Africa. Show map of Africa Akak second her of Akk and Akak second her of Akk and and her and analysing the So then sweep after Teacher to akk questions through the strength of the Africa analysing the So then sweep after teacher to akk questions through the strength of the Africa South and South a	es at evidence and a construction of when are a construction. It questions that and analysing one group or are a construction of the construction	whole class for to record on challed to record a respond to second accord. Observe image them for historia about Africa. Read the King locate historic Discuss and whole class. Usen to the fully and list imagain in the Think care of the control of the	Africa. Africa. Africa. Africa. Africa. Africa. Africa. Africa. Africa. Arica.	analyse formation ist. ands to relation. Endings with sistory care for the out your	A un q	suit support to destrain the uestions. Allow children to reely observe mages Adult to read the Kingdom cards to children (adapt for increased understanding where possible) If possible, the provided that the standard of the provided that the standard of	higgurasi tes bir	pher level sestion to k the acher seed on their the ranges or he Kingdom ands. What alternative views do in now have:










TRADING ROOTS is a collection of pupil's poetry, prose and drawings by Key Stages 1,2,3&4 pupils on topics and issues represented by African Achievements, Liberation & Aspirations.

Working in 10 Leeds Stephen Lawrence Education Standard schools over 10 weeks in 2007, writers-in-residence Khadijah Ibrahiim and Michelle Scally-Clarke led pupils on visits to the Liverpool Maritime Museum, the William Wilberforce Museum in Hull and Harewood House in Leeds. Pupils also researched and designed a topical mobile museum exhibition at the Leeds Discovery Centre where it is now permanently displayed.



Teachers and educators working in school clusters may like to encourage their pupils to develop a **TRADING ROOTS** version based on **African Achievements**, **Liberation & Aspirations** in their own areas.

Availability

African Achievements, Liberation & Aspirations is available as a boxed set of 29 indexed and photocopyable lesson plans, accompanying CD version and a printed introduction; or teachers and educators may opt for the CD version with printed introduction. Both formats of the Curriculum Pack come with a free **TRADING ROOTS** pupil's publication.

The price, including postage and packaging, for the full printed and CD version of the Curriculum Pack for statutory sector schools, libraries and youth services is £130 or £100 for the CD version and introduction. Prices for voluntary sector supplementary schools and youth clubs are £75 for the full set and £45 for the CD version and introduction. Generous discounts apply for volume orders.

To order, visit our website at **www.leedsbicentenary.co.uk** and order securely online in our **Resources Shop**. Alternatively, you can order by phone or in writing through the publishers.

Training

Presentations and training for local authority teachers or voluntary sector educationists on using the Curriculum Pack is available by arrangement with the publishers.

For more information on presentations and training or purchasing copies of the Curriculum Pack, please contact:

Dr Carl Hylton Leeds Bi-Centenary Transformation Project Leeds West Indian Centre 10 Laycock Place Leeds LS7 3JA Tel: 0113 262 2270

Email: carl@leedsbicentenary.com www.leedsbicentenary.co.uk





